Tempo

\vee 131 \wedge

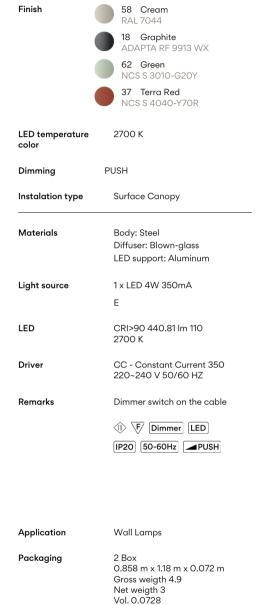
5756

Design By Lievore Altherr

Wall lamp. An adjustable rod emerges from the base attached to the wall, with blown glass diffuser and a tensing cable that permits precise adjustment of the height of the glass tulip. Connection with plug. LED light source.

Model Sheet



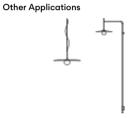


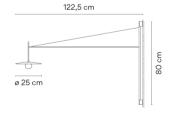
Lighting effect General Lighting

Lamp for general lighting that equally distributes the light in all directions.



Photometric Data





All of our products come with a five-year warranty. Check our legal terms at www.vibia.com/warranty